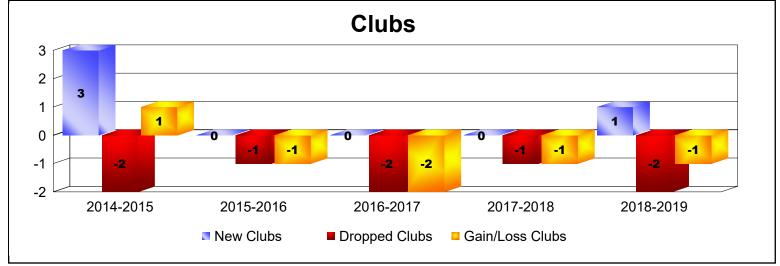
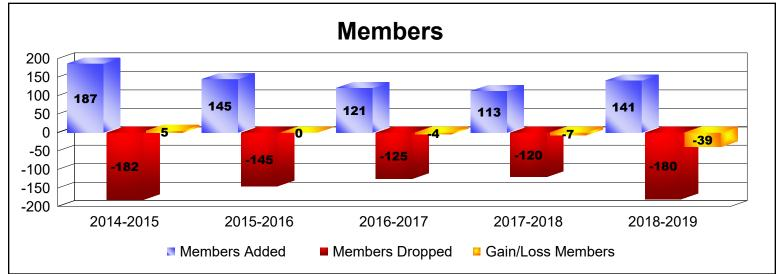
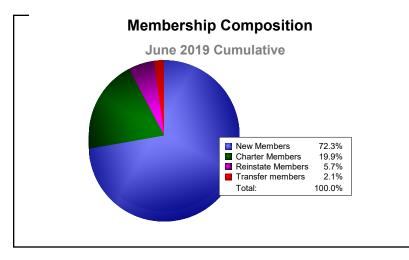
District 7 L

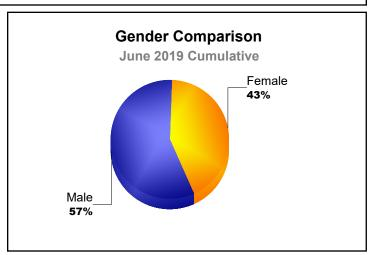
As of June 2019 Cumulative

Year	New Clubs	Dropped Clubs	Gain/ Loss Clubs	New Members	Charter Members	Reinstate Members	Transfer Members	Total Member Added	Total Members Dropped	Gain/ Loss Members
2014-2015	3	-2	1	98	74	6	9	187	-182	5
2015-2016	0	-1	-1	123	2	8	12	145	-145	0
2016-2017	0	-2	-2	104	0	6	11	121	-125	-4
2017-2018	0	-1	-1	106	0	3	4	113	-120	-7
2018-2019	1	-2	-1	102	28	8	3	141	-180	-39
Average	1	-2	-1	107	21	6	8	141	-150	-9









MBR0065 Page 1 of 1 10/23/2019 1:29:22PM